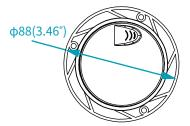
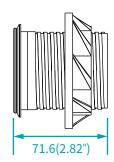
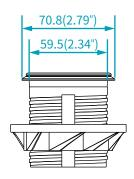


Product Size Drawing

Standard Size Unit (mm)







• Feature

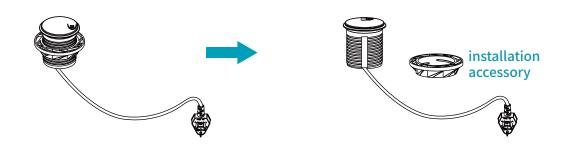
- 1 US Socket 1.5m Power plug
- 2 USB Port

Specification

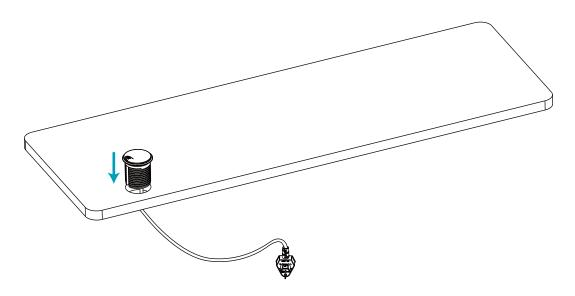


Installation

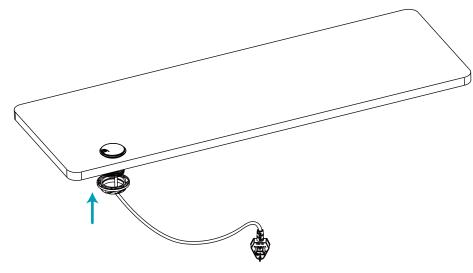
Loosen and separate the installation accessory from the socket.



2 Insert the socket and power plug vertically into the surface.



3 Screw the installation accessroy make the socket fix with the surface bottom.



WISTSHT

Operation

Slide the top cover of the socket clockwise, such as below image.

