



## Wire to Board Connector Series

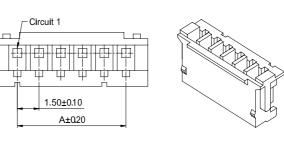


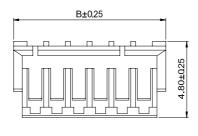
onnectors Expert Around You

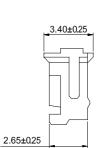
## 1.50mm Pitch housing connector

HOUSING

·Part NO .: AH1501-xP ·Suitable:AT1501T series Terminal ·Mates with:AW1501 series Wafer and AH1501M series Housing ·Material:Nylon 66,UL94V-0 ·Color:White







#### Ordering Information & Dimensions:

Poles	Part No.	Dimensi	Dimensions(mm)		
Pores		A	В		
02	AH1501-02P	1.50	4.50		
03	AH1501-03P	3.00	6.00		
04	AH1501-04P	4.50	7.50		
05	AH1501-05P	6.00	9.00		
06	AH1501-06P	7.50	10.50		
07	AH1501-07P	9.00	12.00		
08	AH1501-08P	10.50	13.50		
09	AH1501-09P	12.00	15.00		
10	AH1501-10P	13.50	16.50		
11	AH1501-11P	15.00	18.00		
12	AH1501-12P	16.50	19.50		
13	AH1501-13P	18.00	21.00		
15	AH1501-15P	21.00	24.00		

60±0.25

±0.25

SEC:A-A

SEC:B-B

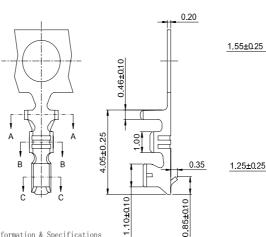
## 1.50mm Pitch crimp terminal connector

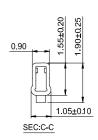
TERMINAL

- ·Part NO:AT1501T-xP
- ·Applicable wire:AWG#26-#32

·Material:Phosphor Bronze

- ·Finish:Tin Plated or Gold
- ·Used in AH1501 series Housing





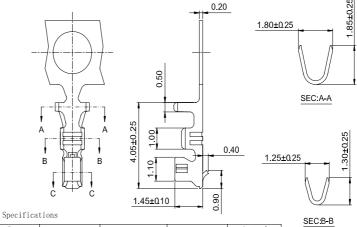
Ordering information & Specifications

ſ	Part NO.	Wire Range	Insulation O.D.	Material	Finish	Qty/ree
	AT1501T-TP	AWG#26-#32	1.10mm(max)	Phosphor Bronze	Tin <b>over</b> Nickel	10,000 PCS
	AT1501T-GP	AWG#26-#32	1.10mm(max)	Phosphor Bronze	Gold over Nickel	10,000 PCS

### 1.50mm Pitch crimp terminal connector

TERMINAL ·Part NO:AT1501T-xP-H ·Applicable wire:AWG#24-#30 ·Material:Phosphor Bronze

·Finish:Tin Plated or Gold ·Used in AH1501 series Housing





Part NO.	Wire Range	Insulation O.D.	Material	Finish	Qty/reel
AT1501T-TP-H	AWG#24-#30	1.10mm(max)	Phosphor Bronze	Tin <b>over</b> Nickel	15,000 PCS
AT1501T-GP-H	AWG#24-#30	1.10mm(max)	Phosphor Bronze	Gold over Nickel	15,000 PCS

0.89 0.44 Щ 0.50 1.09 SEC:C-C

Ordering information & Specifications

Http://www.antenk.com TEL:86-755-27067689

E-mail:sales@antenk.com FAX:86-755-27067079



## Wire to Board Connector Series

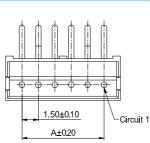


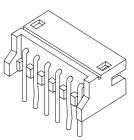
### Connectors Expert Around You

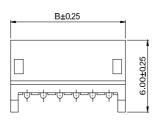
### 1.50mm Pitch 90° wafer connector

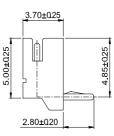
WAFER

-Part NO:AW1501R-xP -Material:Pin:Brass/Tin over Nickel Insulator:Nylon 66, UL94V-0 -Mates with:AH1501 series Housing -Color: Brown









Ordering Information & Dimensions:

Poles	Part. No.	Dimensions(mm)	
ores	Part No.	A	В
02	AW1501R-02P	1.50	4.50
03	AW1501R-03P	3.00	6.00
04	AW1501R-04P	4.50	7.50
05	AW1501R-05P	6.00	9.00
06	AW1501R-06P	7.50	10.50
07	AW1501R-07P	9.00	12.00
08	AW1501R-08P	10.50	13.50
09	AW1501R-09P	12.00	15.00
10	AW1501R-10P	13.50	16.50
11	AW1501R-11P	15.00	18.00
12	AW1501R-12P	16.50	19.50
13	AW1501R-13P	18.00	21.00
15	AW1501R-15P	21.00	24.00

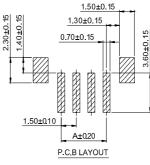
### **1.50m** WAFER •Part NC •Materia Solder T Insulator

Φ

Ч

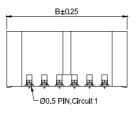
Part NO:AW1501V-S-xP
Material:Pin:Brass/Tin over Nickel
Solder Tabs:Brass/Gold over Nickel
Insulator:Nylon 6T, UL94V-0
Cap:Nylon 6T, UL94V-0
Mates with:AH1501 series Housing
Color: Ivory

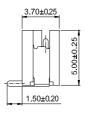
# 1.50mm Pitch 180° smt wafer connector

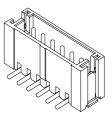


Ordering Information & Dimensions	Ordering	Information	&	Dimensions
-----------------------------------	----------	-------------	---	------------

Poles	Part No.	Dimensions(mm)	
rores	Fart No.	A	В
02	AW1501V-S-02P	1.50	6.00
03	AW1501V-S-03P	3.00	7.50
04	AW1501V-S-04P	4.50	9.00
05	AW1501V-S-05P	6.00	10.50
06	AW1501V-S-06P	7.50	12.00
07	AW1501V-S-07P	9.00	13.50
08	AW1501V-S-08P	10.50	15.00
09	AW1501V-S-09P	12.00	16.50
10	AW1501V-S-10P	13.50	18.00
11	AW1501V-S-11P	15.00	19.50
12	AW1501V-S-12P	16.50	21.00
13	AW1501V-S-13P	18.00	22.50



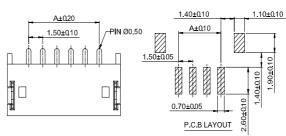


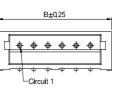


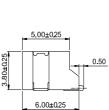
### 1.50mm Pitch 90° smt wafer connector

WAFER

•Part NO:AW1501R-S-xP •Material:Pin:Brass/Tin over Nickel Solder Tabs:Brass/Gold over Nickel Insulator:Nylon 6T, UL94V-0 •Mates with:AH1501 series Housing •Color:Ivory

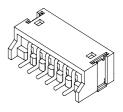






Ordering Information & Dimensions:

Poles	Part No.	Dimensi	ons (mm)
rores	rart No.	Α	В
02	AW1501R-S-02P	1.50	6.00
03	AW1501R-S-03P	3.00	7.50
04	AW1501R-S-04P	4.50	9.00
05	AW1501R-S-05P	6.00	10.50
06	AW1501R-S-06P	7.50	12.00
07	AW1501R-S-07P	9.00	13.50
08	AW1501R-S-08P	10.50	15.00
09	AW1501R-S-09P	12.00	16.50
10	AW1501R-S-10P	13.50	18.00
11	AW1501R-S-11P	15.00	19.50
12	AW1501R-S-12P	16.50	21.00
13	AW1501R-S-13P	18.00	22.50



Http://www.antenk.com TEL:86-755-27067689 E-mail:sales@antenk.com FAX:86-755-27067079



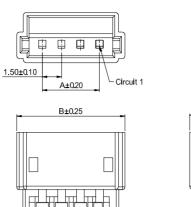
## Wire to Board Connector Series

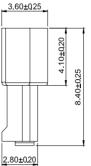


### Connectors Expert Around You

# 1.50mm Pitch housing connector HOUSING

Part NO.:AH1501M-xP
Suitable:AT1501MT series Terminal
Mates with:AH1501 series Housing
Material:Nylon 66,UL94V-0
Color:White





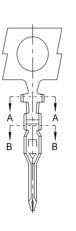
#### Ordering Information & Dimensions:

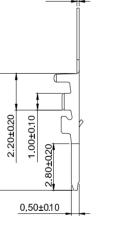
Poles	Part No.	Dimensi	ons(mm)
rores	rart NO.	A	В
02	AH1501M-02P	1.50	5.55
03	AH1501M-03P	3.00	7.05
04	AH1501M-04P	4.50	8, 55
05	AH1501M-05P	6.00	10.05
06	AH1501M-06P	7.50	11.55
07	AH1501M-07P	9.00	13.05
08	AH1501M-08P	10.50	14.55
09	AH1501M-09P	12.00	16.05
10	AH1501M-10P	13.50	17.55
11	AH1501M-11P	15.00	19.05
12	AH1501M-12P	16.50	20.55
13	AH1501M-13P	18.00	22.05

### 1.50mm Pitch crimp terminal connector

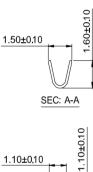
TERMINAL

- ·Part NO:AT1501MT-xP
- Applicable wire:AWG#28-#32
- ·Material:Phosphor Bronze
- Finish:Tin Plated or Gold
- ·Used in AH1501M series Housing





0.15



SEC: B-B

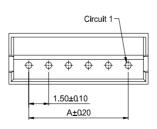
Ordering information & Specifications

Part NO.	Wire Range	Insulation O.D.	Material	Finish	Qty/reel
AT1501MT-TP	AWG#28-#32	0.90mm(max)	Phosphor Bronze	Tin over Nickel	15,000 PCS
AT1501MT-GP	AWG#28-#32	0.90mm(max)	Phosphor Bronze	Gold over Nickel	15,000 PCS

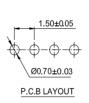
7.00±0.25

### 1.50mm Pitch 180° wafer connector

WAFER •Part NO:AW1501V-xP •Material:Pin:Brass/Tin over Nickel Insulator:Nylon 66, UL94V-0 •Mates with:AH1501 series Housing •Color: Brown

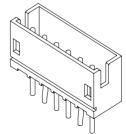


B±0.25



3.50±0.25

 $4.50\pm 0.25$ 





Poles	Part No.	Dimensi	Dimensions(mm)		
Potes	rart No.	A	В		
02	AW1501V-02P	1.50	4.50		
03	AW1501V-03P	3.00	6.00		
04	AW1501V-04P	4.50	7.50		
05	AW1501V-05P	6.00	9.00		
06	AW1501V-06P	7.50	10.50		
07	AW1501V-07P	9.00	12.00		
08	AW1501V-08P	10.50	13.50		
09	AW1501V-09P	12.00	15.00		
10	AW1501V-10P	13.50	16.50		
11	AW1501V-11P	15.00	18.00		
12	AW1501V-12P	16.50	19.50		
13	AW1501V-13P	18.00	21.00		
15	AW1501V-15P	21.00	24.00		

Http://www.antenk.com TEL:86-755-27067689

E-mail:sales@antenk.com FAX:86-755-27067079

 $2.80\pm0.20$